

11th May 2025 Start from 07:45am

Barony Park & Nantwich Leisure Centre Nantwich Cheshire

CW5 5QY

what3words: composts.payback.surely

Parking will cost £3.00 cash only and is donated to our official local charities.



Welcome

Page 2

Main Arena

Page 3

Essential Information

Page 4

Cycle Transition Area

Page 5

Swim

Page 6-8

Cycle

Page 9 & 10

Run

Page 11

Relay & Results

Page 12

Photography

Page 13

Other Information

Page 13

Event Calendar

Page 14

UK Triathlon League

Page 15

Event Merchandise

Page 17

Our Partners

Page 18

Welcome

Please read this Race Day Information Pack prior to the event day to ensure you arrive fully prepared for the Cheshire Triathlon.

Race Day Checklist

- Race number (can be found on your race day email)
- Trisuit or swimwear
- · Swimming goggles
- Towel
- Appropriate cycling/running kit if you're not wearing a trisuit
- · Additional clothing for wet/cold weather
- Cycle
- Cycle Shoes (unless you're cycling in your running shoes)
- Cycle helmet
- Drinks bottle
- Elastic race number belt (optional but available to purchase next to registration)
- Sunglasses (optional)
- Bike tools/puncture kit (if desired)
- Running shoes
- Running cap (optional)
- Energy drinks, gels, bars
- Change of clothing for after your race

Distances

Race	Swim	Cycle	Run
Sprint & Sprint Relay	500m	21k	5k
	16 Lengths	1 Lap	4 Laps
Super Sprint, Fun	200m	21k	2.5k
& CRUK Wave	6 Lengths	1 Lap	2 Laps


Travel & Parking -

- Sat Nav postcode is CW5 5QY / what3words composts.payback.surely, on arrival please follow the Triathlon parking signs.
- Parking is available on the Barony Park next to registration and the event arena.
- Parking will cost £3.00 cash only and is donated to our official local charities.
- Parking will be open from 06:45am until 4pm all cars must be off the event field by this time.

Toilets & Changing Facilities

Toilets are available at the Barony Park Sports Complex next to the car park and Nantwich Leisure Centre. Showers and changing are available at both.

Main Arena Map



From the car park follow the signs 'To the Triathlon'

Essential Information

Registration

- Registration is located in the orange Mornflake marquee
- Please arrive at least 45 minutes before your start time.
- At registration you will be asked for your race number (which can be found on your email), once your details have been checked you will be handed your race envelope and an instruction sheet, please read this carefully.
- Registration will be open on Saturday 2:00-4:00pm and from 6:45am on Sunday.

Race Envelope

- At registration you will receive a race envelope containing:
- Race Number x2, Bike Sticker x1, Helmet Sticker x1, Electronic timing chip and strap x1, Wristband x1, Numbered band for transition bag x 1.
- Safety pins will not be enclosed however they will be available if required.

What to do with your Race Envelope Contents

- Wristband, wear this on your right wrist.
- Attach the bike number sticker to the front handlebar stem.
- Attach your helmet sticker to the front of the helmet.
- Attach your numbered band to your transition bag.

Bike sticker

Race Numbers

Your race number must be clearly displayed on your back for the bike and clearly displayed on your front for the run. You have two options:

1.Use an elastic race number belt (available to buy next to registration for £10) with one or both numbers pinned to it in the top left and right hand corners (as shown in picture). Don't forget your number must be visible on your back for the cycle and on your front for the run.

2. Pin each race number in all four corners, front and back onto your shirt.

Please print your name, blood group (if known) and any allergies or medical conditions you may have on the back of your race number. You must not re-size your race number in any way.

Chip Timing

Check your electronic timing chip number corresponds with your race number. Your timing chip must be worn on the outside of your LEFT ANKLE with the soft side of the strap against your skin. Please follow these simple steps to wear your chip correctly.

- 1. Thread the loose strap through the timing chip and securely fasten the velcro.
- 2. The chip should be secure on the strap and the number visible.
- 3. Place the strap around your LEFT ankle with the chip on the outside of your ankle.
- 4. Give the chip a firm pull, it should remain securely fastened.

Please hand in your electronic timing chip at the finish line whether you complete the course or not or you will be required to pay £25.00 to replace it.



Pre-Race Masterclass by Craven Complete

If this is your first triathlon, or if you would just like more information specific to this event, then why not attend the free triathlon masterclass at 3:00pm on Saturday. Full details on page 19.

Important Cycle Care Information

Make sure you're bike brakes and gears are all in perfect working order for race day. Available is our Pre Race Check for only £10, payable on the day by cash or card and takes approximately 15 minutes. Booking a time slot is essential as there is no guarantee on the day. Whatsapp Cycle Mechanic Craig on 07748 053009 with your name, race, preferred day and time for availability.

Mechanic availability Saturday 1pm to 4pm and Sunday 7am to 8:30am.

There will be a SELF SERVICE CYCLE STATION located next to the massage tent. It has track pumps, specific cycle tools, tyre levers and a bike stand.

Inner tubes will be for sale in the UK Triathlon store next to registration. You should however carry a spare inner tube which specifically fits your wheels.

From Registration follow the signs 'Transition Entrance this way'

Cycle Transition

Split Cycle Transition

There are two Cycle Transition Areas at this triathlon.

- Cycle Transition 1 is at Nantwich Swimming Pool (at the start of the cycle course)
- Cycle Transition 2 is at the Barony Park (at the end of the cycle course)

Before entering Cycle Transition Area 1

Only competitors are allowed in the Cycle Transition Areas. You cannot enter the Cycle Transition Areas until your cycle and helmet stickers are attached (see page 4).

- Both Cycle Transition Areas open from 07:15am.
- •Once registered, leave anything you may require for the final run only (such as running shoes), in Cycle Transition Area 2 located opposite the registration marquee on Barony Park.
- Competitors should only bring into Cycle Transition 1 what is needed a small bag can remain by your cycle. Within Cycle Transition Area 2 there is an area for larger bags.
- Please put on your helmet and fasten the strap to show the marshal on entry. You are responsible for checking your own cycle brakes, your bike must be in road worthy condition. Please do not rack your bike more than 30 minutes before your start time.
- Rack your cycle in an empty space in Cycle Transition Area 1, the white tape denotes a racking position.
- Cycling is not permitted in either cycle transition area 1 or 2.


Transition Bag

Please take a small bag or small rucksack, no larger than 40x30x15cm, to Cycle Transition Area 1 to use to put items into after your swim e.g. a towel, swimming goggles, swim cap, clothing. Please attach the numbered band you will be given at registration clearly on the bag and leave it next to your cycle in Cycle Transition Area 1. We will transport your bag to the bag collection point at the rear of the finish line for you to collect after you have completed the triathlon. Please do not leave valuable items in your bag.

Security

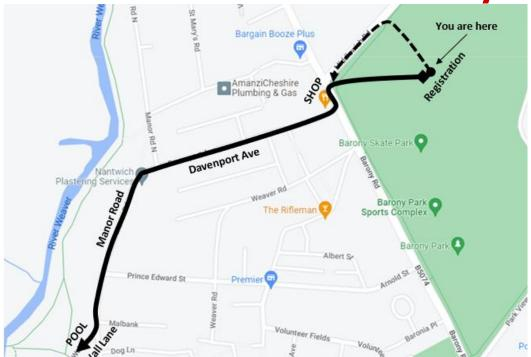
Although we allocate security staff to specifically watch the Cycle Transition Area, please note that we cannot be responsible for any items lost or stolen.

Cycle Transition 1 Map



From Cycle Transition Area 2 follow signs 'To the Pool'.

To the Pool from the Event Field Map



It is approximately 500m from registration to the pool.

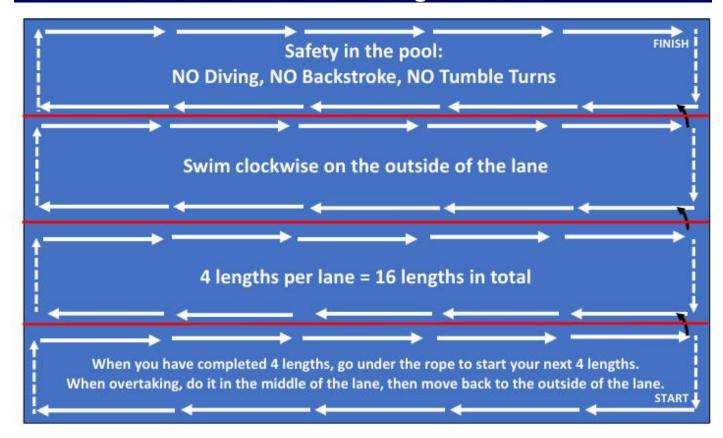
Be careful when crossing the roads, make sure you follow the "to the swim" signs.

Swim

- You should be at pool side 15 minutes prior to your start time to ensure you are positioned in number order and have time to listen to the compulsory race brief.
- All relay team members must attend the Race Brief.
- Please have the wristband that is given to you at registration on your right wrist and visible as you queue for the swim start.
- It is your responsibility to count the correct number of lengths.
- The swim course is very straightforward and will be explained to you during the Race Brief. There are signs and stewards to help if you get confused, don't worry, it's easy!
- The pool is 30.5 meters long.
- Please take extra care on the poolside floor with wet feet, as it will be slippery!
- Swimmers will be started at 20 second intervals for the Sprint/ Sprint Relay and 15 second intervals for the Super Sprint, Fun and CRUK Wave.
- It is not compulsory to wear a swim cap in the swim. If you wish to wear one, please use your own or you can purchase one at the UK Triathlon shop for just £5.00.
- You can enter the water once the previous competitor has started their swim. The starter will tell you when to start your swim.
- For your safety and the safety of other competitors back stroke, tumble turns and diving are not permitted.

Sprint & Relay Swim Map

500m - 16 lengths



Super Sprint, Fun, CRUK Wave Swim Map

200m - 6 lengths

Safety in the pool NO Diving, NO Backstroke, NO Tumble Turns Swim clockwise on the outside of the lane

When you have completed 2 lengths, go under the rope to start your next 2 lengths.

Enter pool here. Your

Lane 1

2 lengths per lane = 6 lengths in total

swim will start in lane 2.

START

From the pool head straight into Cycle Transition Area One



Sprint & Relay - 21k - 1 lap Super Sprint, Fun, CRUK Wave - 21k - 1 lap

Getting ready for the cycle

- When you finish your swim, head into Cycle Transition Area 1.
- Your race number must be clearly displayed on your back for the cycle section of the event. You must fasten your helmet before taking your cycle off the rack.
- Any type of cycle can be used as long as it is road worthy. Electric cycles can be used but the battery must be completely disengaged during the triathlon.
- After collecting your cycle, walk or run to the cycle mount line where you commence the cycle section of the race, you cannot mount your cycle until you have crossed the mount line.

The Course

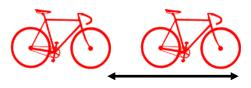
- You must abide by the highway code and follow instructions given in the race brief.
- Failure to ride safely will constitute an instant disqualification.
- Take extra special care in the first kilometre of the cycle course as there
 are speed ramps and parked cars along the route.

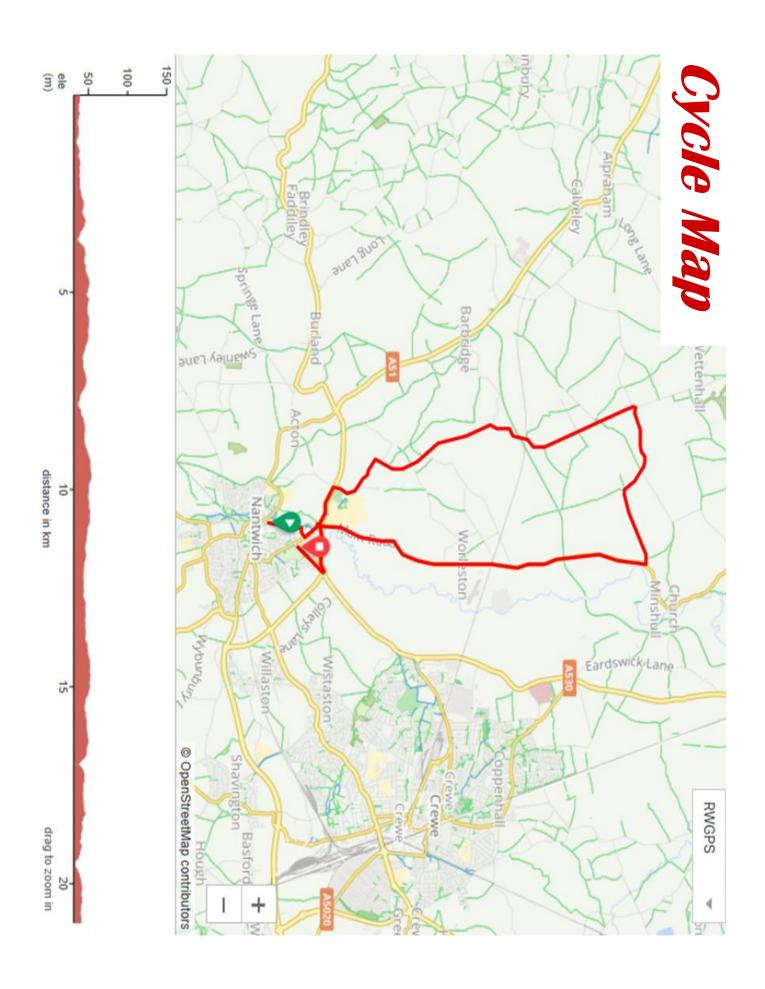


- The course is mainly flat with some undulations. Follow the cycle route signs around the course and do not turn until you see a sign.
- Please take extra care at all junctions although there are safety marshals present, they are not there to give direction.
- Dismount your cycle at the end of the cycle course before the dismount line, a marshal will also tell you to do so, cycling is not permitted in the Cycle Transition Area. Do not unbuckle your helmet until you have racked your cycle.
- Cycling is not permitted in either cycle transition area.

Drafting

Competitors must keep their distance from the cyclist in front of them, so as not to gain an advantage. In standard distance and shorter events, the gap between the front wheel of the leading cycle, to the front wheel of the following cycle should be 10 metres - if overtaking a competitor, you have 20 seconds to pass through their draft zone.



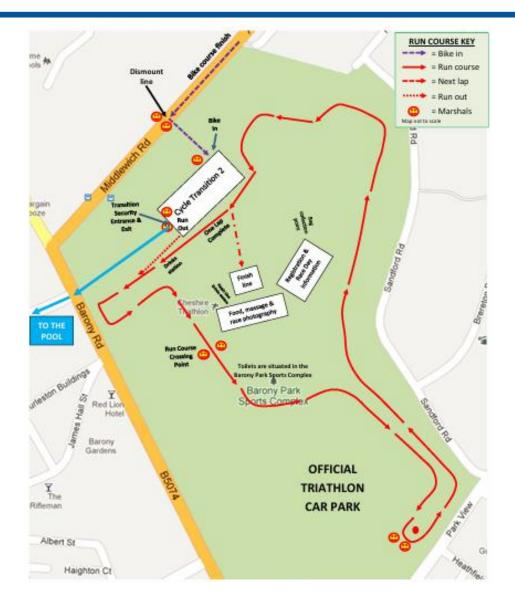


To view the full map and to zoom in on the cycle map please click here



Sprint & Relay - 5k - 4 laps Super Sprint, Fun, CRUK Wave - 2.5k - 2 laps

- Your race number must be clearly visible on your front before leaving the Cycle Transition
 Area.
- Follow the run route signs around the course. It is up to you to count your laps on the run, marshals will be taking numbers as a check in the case of suspected insufficient laps completed.
- There is one feed station on the run course which you will pass on every lap, and one at the finish line which will be serving High5 energy drink and water.
- Please use the bins provided, there must be no littering on the course.
- When you have finished the run, turn onto the finish alley and continue through the Mornflake finish gantry.
- Don't forget to collect your finishers medal and hand in your timing chip!





After the Triathlon

You cannot take your cycle out of the Cycle Transition Area 2 without your race number and corresponding cycle sticker. You must collect your cycle within 20 minutes of finishing your triathlon.

Relay

If you are an all female relay team & you change to a mixed team, please inform us at customercare@uktriathlon.co.uk or on the day at registration.

- Each member of the relay team completes one or two of the three disciplines in the triathlon.
- At registration you will be given one electronic timing chip.
- After completing the swim, the swimmer passes the electronic chip to the cyclist inside the Cycle Transition Area 1 next to where the cycle is racked.
- The cyclist must not put their helmet on or take their cycle off the rack until receiving the electronic chip.
- The cyclist completes the cycle course and passes the electronic chip over to the runner in cycle transition area 2, only when the cycle has been placed back on the rack and their helmet has been fully removed.
- The runner completes the run and hands in the timing chip at the finish line.
- The other team member/s may join the runner before the finishing straight and cross the finish line as a team.
- You all receive a finishers medal!

Results and Prizes

- Provisional results and times will be online on Monday 12th May 2025.
- Should you have any problems with your results please email results@uktriathlon.co.uk once the results have been finalised.
- Commemorative 2025 finisher medal.
- Prizes are awarded to the top 3 competitors in the Sprint and Super Sprint competitions. 1st place is awarded to all female and open category/mixed teams in the Relay.
- Prizes for the first place in all five year age groups (see table below) in the Sprint triathlon only.
- Prize presentations will take place shortly after the last competitor has finished in each respective race. The race commentator will announce the time on the day.

Code	Category	Age
A/B	Youth	16-18
С	Junior 19	19
D	Senior 1	20-24
E	Senior 2	25-29
F	Senior 3	30-34
G	Senior 4	35-39
Н	Veteran 1	40-44
ı	Veteran 2	45-49

Code	Category	Age
J	Veteran 3	50-54
К	Veteran 4	55-59
L	Veteran 5	60-64
M	Veteran 6	65-69
N	Veteran 7	70-74
Р	Veteran 8	75-79
Q	Veterans 9	80+

HUUE

Photography & Filming

UK Triathlon and our official event photographers, My Sport Photos, will be filming/taking photos to capture your best sporting moments. Images may be used for promotional purposes so remember to smile and wave at the camera! Images taken by My Sport Photos will be available to purchase post event. An email will be sent to you once the photos are available. For any photography inquiries please contact info@mysportphotos.co.uk or www.mysportphotos.co.uk.

Other Important Information

Race Conduct

Everyone involved in the event is there to ensure you have a safe and enjoyable experience, so we ask that you respect your fellow competitors and treat all technical officials, event organisers, race crew, volunteers and spectators with courtesy. Any abuse towards these people will not be tolerated and as a result you may be disqualified.

What do I wear

You can wear swimsuit/trunks or a triathlon specific trisuit for the swim. For both the cycle & run leg you can wear cycling or running gear that you're able to both cycle and run in, or a mixture of both. You can also wear a T shirt and shorts. The UK Triathlon technical series shirt is also a good option and can be purchased at the event (subject to availability). You can also wear a triathlon specific trisuit. If it is cooler, you can wear long sleeves or long pants or add layers like a windproof jacket.

Is there a bag drop area?

There is no bag drop area, but you can leave a bag in the Cycle Transition Area 2.

Are there lockers available?

There are lockers inside Nantwich leisure centre however they are on a first come first serve basis.

Illegal Equipment

For your safety and the safety of other competitors, certain items are banned during the event as well as in the Cycle Transition Areas 1 & 2. This includes any music, headphones, headsets, technical earplugs (including bone conduction headphones), mobile phones and personal video recording devices. You may however use your device for tracking your race i.e Strava/Garmin.

Littering

Do not discard water bottles, gel or bar wrappers. Littering is prohibited during the event. Please use the bins at the feed stations or at the venue. If you can carry a gel full, you can carry the wrapper empty.

Race Format

UK Triathlon reserve the right to alter the date, start time, venue or format of an event. Similarly, changes to the event may occur due to adverse weather conditions, 'acts of God', water conditions or emergency road closures. Participants will be notified as soon as possible of any changes. As long as the event is staged no refunds or transfers can be given.



UK Triathlon 2025/26 Event Calendar

Cheshire Kids Duathlon	10th May 2025
Cheshire Triathlon	11th May 2025
Henley Kids Triathlon	31st May 2025
Henley Triathlon	1st June 2025
Alderford Kids Triathlon	14th June 2025
Alderford Triathlon	15th June 2025
Ultimate Triathlon	29th June 2025
Ultimate ½ Triathlon	29th June 2025
Ultimate Quarter Triathlon	29th June 2025
Birmingham Triathlon	19th July 2025
York Kids Triathlon	16th August 2025
York Triathlon	17th August 2025
Shropshire Triathlon	31st August 2025
North West Kids Duathlon	13th September 2025
North West Triathlon	14th September 2025
Warwickshire Triathlon	28th September 2025
Stratford Triathlon	19th April 2026

For more information please visit uktriathlon.co.uk



Take part in 3 or more qualifying UK Triathlon Events in 2025. Compete against your rivals, see if you can win your age group or even the entire league!

Complete a minimum of 3 Sprint or Standard Olympic distance (includes Ultimate 1/4) events to automatically enter the league.

Track your progress against your friends, team mates or rivals.

Take part in the league as a challenge or incentive to improve your swimming, cycling and running.

Every event earns you points as a percentage of the winners time, so your points earned are always comparable to other events, whichever one you do.

If you do more than 3 events, your best 3 results will count for your overall standing.

Overall winners and 1st in every age group awarded at the end of the season.

UKTriathlon.co.uk







Take part in 3 or more individual Sprint or Olympic UK Triathlon Events in 2025 to qualify.

Your 3 highest scoring events will automatically count as your total score.

Prizes are awarded to the top 3 competitors & 1st place in every 5 year age group in both Open & Female categories.





Awarded to the highest scoring teams or clubs taking part in Sprint or Olympic UK Triathlon events this year.

To qualify for the 2025 Team Trophy, teams or clubs must score in a minimum of 2 different events.

First, second and third place in the Open and Female categories will each receive trophies.





Take on the challenge of completing five or more UK Triathlon events this year and earn the prestigious Endurance Award 2025 for your mantelpiece!

All events count! Fun, Tri Together, Super Sprint, Sprint, Olympic, Middle Distance or Any Ultimate event.

SCAN THE QR CODES FOR MORE INFORMATION OR VISIT

UKTriathlon.co.uk

SE OFFICIAL RACE UKlriathlon MERCHANDISE



TECH TEE SHIRTS £20



OFFICAL HOODIES £35

VINTAGE STYLE CAPS £12



AVAILABLE TO BUY AT THE EVENT





We are your experts in providing pre & post race massage services

CRAVEN COMPLETE PROFESSIONAL

WE OFFER

MASSAGE SERVICE

PRE RACE MASSAGE

CONTACT USNOW To ease those aches, loosen joints and prepare you for the big day.

£20

You will leave us feeling refreshed and ready to go! with Muscle Mend recovery Oil

07539660422 Text or call to-book POST RACE MASSAGE

improve your recovery, remove the lactic acid, get back to training faster.

coaching@ cravencomplete.co.uk Ease those aches so you don't walk like a duck with Muscle Mend Recovery Oil

walk in welcomes

O tra

ASK THE PHYSIO & COACH

Do you have any niggling injuries or training issues which may be slowing you down Book in and our triathlon expert will give you some professional advice.



RACE DAY MASTERCLASS



A FREE RACE SPECIFIC GUIDE TO MAXIMISE YOUR TRIATHLON EXPERIENCE

AIMS

- Course Specific Tips
- Cycle Transition Advice
- Q&A Opportunity
- Novice Friendly
- Relaxed Session
- Everyone Welcome

The day before your event at the presentation stage



Ask at the massage tent for more info

WWW.CRAVENCOMPLETE.CO.UK









PROUD SPONSORS OF **UK TRIATHLON**



mightyoats.com














You're amazing!

Progress is only made possible by the extraordinary efforts of people like you.

Thank you to all our supporters you're powering research! It's not too late to join our team and help beat cancer.

Sign up today at cruk.org/team





SEARCH MY SPORT PHOTOS



You can concentrate on your race and we'll take care of your photos!

Your Photos will be online within 24 - 48 hours after each race













Propulsive speed for race-day performance. Move your body, move your mind.

METASPEED™ PARIS SERIES





Use discount code:TRIROBE

@ uktriathlon.co.uk





MACHINE WASHABLE



WATERPROOF



ECO-FRIENDLY



@brrHeato
brrHeato.com
#brrHeato

