



Welcome Page 2 Essential Information Page 3 Cycle Transition Page 4 Swim Page 5 & 6 Cycle 7-8 Run Page 9 Relay, Results & Prizes Page 10 Photography Page 11 Other Important Information Page 11 UK Triathlon League Page 13 UK Triathlon Merchandise Page 14 **Our Partners** Page 15

Race Day Information

Sunday 18th August 2024

York Sport Village, Lakeside Way, York

YO10 5FG / what3words: rental.fleet.spots

Start from 08:15am (Please see your race email for your individual start times)

Welcome to the York Triathlon. Please read this Race Day Information prior to the event day to ensure you arrive fully prepared.

Race Day Checklist

- Race number (can be found on your race day email)
- Trisuit or swimwear
- Swimming goggles
- Towel
- Appropriate cycling/running kit if you're not wearing a trisuit
- Additional clothing for wet/cold weather
- Cycle
- Cycle Shoes (unless you're cycling in your running shoes)
- Cycle helmet
- Drinks bottle
- Elastic number belt (optional but available to purchase next to registration)
- Sunglasses (optional)
- Cycle tools/puncture kit (if desired)
- Running shoes
- Running cap (optional)
- Energy drinks, gels, bars
- Change of clothing for after your race

Distances

Race	Swim	Cycle	Run
Sprint &	400m	20k	5k
Sprint Relay	16 Lengths	6 Laps	4 Laps
Super Sprint, Fun	200m	10k	2.5k
& CRUK Wave	8 Lengths	3 Laps	2 Laps

Travel & Parking Information Postcode YO10 5FG / what3words: rental.fleet.spots

Parking is at York Sport Village. Please follow the Triathlon Parking signs. If the York Sport Village centre car park appears full, please follow the straight on triathlon parking signs to the second car park. Once parked, please follow the "to the Triathlon" signs which will guide you to the registration marquee.

Where are the toilets and changing facilities?

Toilets are available inside the leisure centre. You may also use the leisure centre's changing and shower facilities before and after your race.

Pre-Race Masterclass by Craven Complete

If this is your first triathlon, or if you would just like more information specific to this event, then why not attend the free triathlon masterclass at 4:30pm on Saturday. Full details on page 15.

From the car park follow the signs 'To Registration'/ 'To the Triathlon'

Registration

- Registration is located in the orange Mornflake marquee
- Please arrive at least 45 minutes before your start time.
- At registration you will be asked for your race number (which can be found on your email), once your details have been checked you will be handed your race envelope and an instruction sheet, please read this carefully.
- Registration will be open on Saturday 3:30pm-4:30pm and from 07:15am on Sunday.

Race Envelope

- At registration you will receive a race envelope containing:
- Race Number x2, Cycle Sticker x1, Helmet sticker x1, Electronic timing chip and strap x1, Wristband x1.
- Safety pins will not be enclosed however they will be available if required.

What to do with your Race Envelope contents

- Wristband, wear this on your right wrist.
- Attach the cycle number sticker to the front handlebar stem.
- Attach your helmet sticker to the front of the helmet.



Your race number must be clearly displayed on your back for the cycle and clearly displayed on your front for the run. You have two options:

- 1. Pin each race number in all four corners, front and back onto your shirt.
- 2. Use an elastic number belt (available to buy next to registration for £10) with one or both numbers pinned to it in the top left and right hand corners (as shown in picture). Don't forget your number must be visible on your back for the cycle and on your front for the run.

Please print your name, blood group (if known) and any allergies or medical conditions you may have on the back of your race number. You must not re-size your race number in any

way.

Chip Timing

Check your electronic timing chip number corresponds with your race number. Your timing chip must be worn on the outside of your LEFT ANKLE with the soft side of the strap against your skin.

Please follow these simple steps to wear your chip correctly.

- 1. Thread the loose strap through the timing chip and securely fasten the Velcro.
- 2. The chip should be secure on the strap and the number visible.
- 3. Place the strap around your LEFT ankle with the chip on the outside of your ankle.
- 4. Give the chip a firm pull, it should remain securely fastened.

Please hand in your electronic timing chip at the finish line whether you complete the course or not or you will be required to pay £25.00 to replace it.

Important Cycle Care Information

Make sure your cycle is ready for the event. If you are unsure get it serviced by a professional prior to the event.

There WILL NOT be a cycle mechanic at the event.

There will be a SELF SERVICE CYCLE STATION located next to the massage tent. It has track pumps, specific cycle tools, tyre levers and a cycle stand.









Before entering Cycle Transition Area

Please put on your helmet and fasten the strap to show the marshal on entry. You are responsible for checking your own cycle brakes, your cycle must be in road worthy condition.

- The Cycle Transition is open from 07:30am.
- Only competitors are allowed in the Cycle Transition Area. You cannot enter the Cycle Transition Area until your cycle and helmet stickers are attached (see page 3).
- Competitors should only bring into transition what is needed a small bag can remain by your cycle. Within transition there is an area for larger bags.
- Rack your cycle in an empty space in Cycle Transition Area, the white tape denotes a racking position.

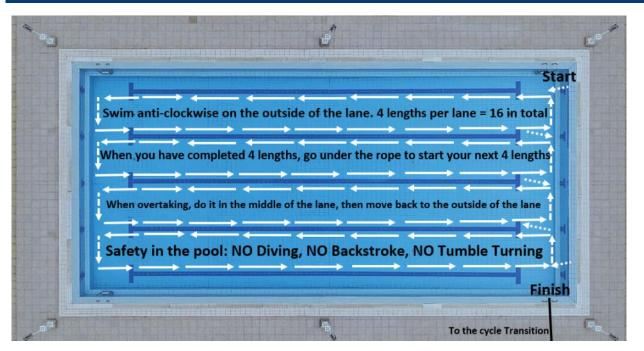
Security

• Although we allocate security staff to specifically watch the Cycle Transition Area, please note that we cannot be responsible for any items lost or stolen.

From Transition follow signs 'To the Pool'.

- Remember to take everything you need for the swim, wearing your timing chip and strap!
- You should be at pool side 15 minutes prior to your start time to ensure you are positioned in number order and have time to listen to the compulsory race brief. All relay team members must attend the Race Brief.
- Please have the wristband that is given to you at registration on your right wrist and visible as you queue for the swim start.
- It is your responsibility to count the correct number of lengths.
- The swim course is very straightforward and will be explained to you during the Race Brief. There are signs and stewards to help if you get confused, don't worry, it's easy!
- The pool is 25 meters long.
- Please take extra care on the poolside floor and steps with wet feet, as it will be slippery!
- Swimmers will be started at 30 second intervals for the Sprint/ Sprint Relay and 15 second intervals for the Super Sprint, Fun and CRUK Wave.
- It is not compulsory to wear a swim cap in the swim. If you wish to wear one, please use your own or you can purchase one at the UK Triathlon shop for just £5.00.
- You can enter the water once the previous competitor has started their swim. The starter will tell you when to start your swim.
- For your safety and the safety of other competitors back stroke, tumble turns and diving are not permitted.

Sprint and Sprint Relay Swim Map



Super Sprint, Fun and CRUK Swim Map

1 Start Swim-anti-clockwise on the outside of the lane. 2 lengths per lane = 8 in total When you have completed 2 lengths, go under the rope to start your next 2 lengths When overtaking, do it in the middle of the lane, then move back to the outside of the lane Safety in the pool: NO Diving, NO Backstroke, NO Tumble Turning Finish 1 To the cycle Transition

Swim

Sprint & Relay - 400m - 16 lengths Super Sprint, Fun, CRUK Wave - 200m - 8 lengths

Getting ready for the cycle

- When you finish your swim, head into the Cycle Transition Area.
- Your race number must be clearly displayed on your back for the cycle section of the event. You must fasten your helmet before taking your cycle off the rack.
- Any type of cycle can be used as long as it is road worthy. Electric cycles can be used but the battery must be taken out, or completely disengaged during the triathlon.
- After collecting your cycle, walk or run to the cycle mount line where you commence the cycle section of the race, you cannot mount your cycle until you have crossed the mount line.

The Course

- You must abide by the highway code and follow instructions given in the race brief. Failure to ride safely will constitute an instant disqualification.
- The course is mainly flat but is quite technical with many turns per lap. Keep over to the left unless overtaking. Take extra care where there are dropped kerbs and speed ramps and where the road is separated into two-way traffic by the use of road cones.
- Do not cross the cones.
- Follow the cycle route signs around the course and do not turn until you see a sign.



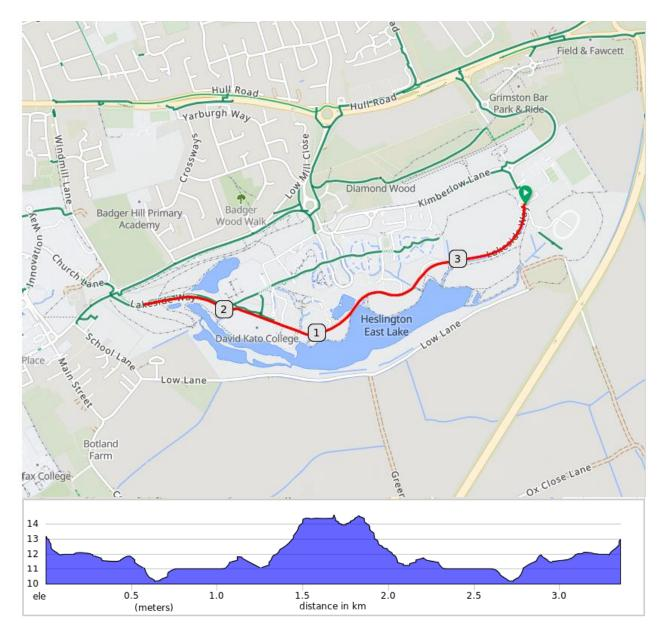
- There are safety marshals present, they are not there to give direction.
- Dismount your cycle at the end of the cycle course before the dismount line, a marshal will also tell you to do so, cycling is not permitted in the Cycle Transition Area. Do not unbuckle your helmet until you have racked your cycle.

Drafting

Competitors must keep their distance from the cyclist in front of them, so as not to gain an advantage. In this event the gap between the front wheel of the leading cycle, to the front wheel of the following cycle should be 10 metres - if overtaking a competitor, you have 20 seconds to pass through their draft zone.



Sprint & Relay - 20k - 6 laps Super Sprint, Fun, CRUK Wave - 10k - 3 laps



The bike course is lapped, flat, and on a fully closed road to traffic.

Cycle

Upon completion of the cycle, rack your cycle and follow the 'Run Out' signs

- Your race number must be clearly visible on your front before leaving the Cycle Transition Area.
- Follow the run route signs around the course. It is up to you to count your laps on the run, marshals will be taking numbers as a check in the case of suspected insufficient laps completed.
- Please keep to the right at all times except when overtaking and keep other runners in mind.
- There is one feed station on the run course which you will pass on every lap, and one at the finish line which will be serving High5 energy drink and water.
- Please use the bins provided, there must be no littering on the course.
- When you have finished the run, turn onto the finish alley and continue through the Mornflake finish gantry.
- Don't forget to collect your finishers medal and hand in your timing chip!



Run Course Logistics 1 lap of the run course = 1.25km Sprint & Relay x 4 laps = 5km Super Sprint, Fun & CRUK x 2 laps = 2.5km The run course is multi-lapped, flat and mostly on a great tarmac running surface. This run course is closed to traffic. Super Sprint, Fun, CRUK Wave - 2.5k - 2 laps

If you are an all female relay team and you change to a mixed team, please inform us at customercare@uktriathlon.co.uk or on the day at registration.

How to Relay

- Each member of the relay team completes one or two of the three disciplines in the triathlon.
- At registration you will be given one electronic timing chip.
- After completing the swim, the swimmer passes the electronic chip to the cyclist inside the Cycle Transition Area next to where the cycle is racked.
- The cyclist must not put their helmet on or take their cycle off the rack until receiving the electronic chip.
- The cyclist completes the cycle course and passes the electronic chip over to the runner in the transition area only when the cycle has been placed back on the rack and their helmet has been fully removed.
- The runner completes the run and hands in the timing chip at the finish line.
- The other team member/s may join the runner before the finishing straight and cross the finish line as a team.
- You all receive a 2024 finisher medal!
- Relay awards are based on all female or all male/open category /mixed teams. Open category/mixed teams can consist of three men, two men and one woman or one man and two women.

Results & Prizes

- Provisional results and times will be online on Monday 19th August 2024.
- Should you have any problems with your results please email results@uktriathlon.co.uk once the results have been finalised.
- Commemorative 2024 finisher medal.
- Prizes are awarded to the top 3 competitors in the Sprint and Super Sprint. 1st place is awarded to all female and all open category/mixed teams in the Relay.
- Prizes for the first place in all five year age groups (see table below) in the Sprint triathlon only.

Code	Category	Age
A/B	Youth	16-18
С	Junior 19	19
D	Senior 1	20-24
E	Senior 2	25-29
F	Senior 3	30-34
G	Senior 4	35-39
Н	Veteran 1	40-44
I	Veteran 2	45-49

Code	Category	Age
J	Veteran 3	50-54
К	Veteran 4	55-59
L	Veteran 5	60-64
М	Veteran 6	65-69
N	Veteran 7	70-74
Р	Veteran 8	75-79
Q	Veterans 9	80+

Photography & Filming Other Ir

UK Triathlon and our official event photographers, My Sport Photos, will be filming/taking photos to capture your best sporting moments. Images may be used for promotional purposes so remember to smile and wave at the camera! Images taken by My Sport Photos will be available to purchase post event. An email will be sent to you once the photos are available. For any photography inquiries please contact info@mysportphotos.co.uk or www.mysportphotos.co.uk.

Race Conduct

Everyone involved in the event is there to ensure you have a safe and enjoyable experience, so we ask that you respect your fellow competitors and treat all technical officials, event organisers, race crew, volunteers, and spectators with courtesy. Any abuse towards these people will not be tolerated and as a result you may be disqualified.

What do I wear?

You can wear swimsuit/trunks or a triathlon specific trisuit for the swim. For both the cycle & run leg you can wear cycling or running gear that you're able to both cycle and run in, or a mixture of both. You can also wear a T shirt and shorts. The UK Triathlon technical series shirt is also a good option and can be purchased at the event (subject to availability). You can also wear a triathlon specific trisuit. If it is cooler, you can wear long sleeves or long pants or add layers like a windproof jacket.

Is there a bag drop area?

There is no bag drop area, but you can leave a bag in the Cycle Transition Area.

Are there lockers available?

There are lockers inside the leisure centre however they are on a first come first serve basis.

Can my friends and family spectate?

Spectators can watch the run on the event field. Friends and family can also marshal for us to earn a free race place! Please contact <u>keith@uktriathlon.co.uk</u>.

Illegal Equipment

For your safety and the safety of other competitors, certain items are banned during the event as well as in the cycle transition. This includes any music, headphones, headsets, technical earplugs (including bone conduction headphones), mobile phones and personal video recording devices. You may however use your device for tracking your race i.e Strava/Garmin.

York Kids Triathlon	17th August 2024
York Triathlon	18th August 2024
Shropshire Triathlon	8th September 2024
North West Kids Duathlon	21st September 2024
North West Triathlon	22nd September 2024
Warwickshire Triathlon	6th October 2024
Stratford Triathlon	27th April 2025
Cheshire Kids Duathlon	10th May 2025
Cheshire Triathlon	11th May 2025
Henley Kids Triathlon	31st May 2025
Henley Triathlon	1st June 2025
Alderford Kids Triathlon	14th June 2025
Alderford Triathlon	15th June 2025
Ultimate Triathlon	29th June 2025
Ultimate ½ Triathlon	29th June 2025
Ultimate Quarter Triathlon	29th June 2025
Birmingham Triathlon	19th July 2025
Chesham Kids Triathlon	16th August 2025
Buckinghamshire Triathlon	17th August 2025



Take part in 3 or more qualifying UK Triathlon Events in 2024. Compete against your rivals, see if you can win your age group or even the entire league!

Complete a minimum of 3 Sprint or Standard Olympic distance (includes Ultimate 1/4) events to automatically enter the league.

Track your progress against your friends, team mates or rivals.

Take part in the league as a challenge or incentive to improve your swimming, cycling and running.

Every event earns you points as a percentage of the winners time, so your points earned are always comparable to other events, whichever one you do.

If you do more than 3 events, your best 3 results will count for your overall standing.

Overall winners and 1st in every age group awarded at the end of the season.

UKTriathlon.co.uk



OFFICIAL UK TRIATHLON TRI WEAR

STRATFORD CHESHIRE HENLEY YORK ULTIMATE BIRMINGHAM ALDERFORD RACE SERIES SHROPSHIRE BUCKINGHAMSHIRE NORTH WEST WARWICKSHRE AVAILABLE TO BUY

OUR

EVENT

UNISEX FIT

TECH SHIRTS



RACE DAY MASTERCLASS

A FREE RACE SPECIFIC GUIDE TO MAXIMISE YOUR TRIATHLON EXPERIENCE

AIMS

- Course Specific Tips
- Cycle Transition Advice
- Q&A Opportunity
- Novice Friendly
- Relaxed Session

The day before your event at the presentation stage

WWW.CRAVENCOMPLETE.CO.UK









We are your experts in providing pre & post race massage services

CRAVEN COMPLETE PROFESSIONAL MASSAGE SERVICE £19

CONTACT US NOW



07539660422 Text or call to book



Buy a voucher here







WE OFFER

PRE RACE MASSAGE

To ease those aches, loosen joints and prepare you for the big day. You will leave us feeling refreshed and ready to go!

POST RACE MASSAGE

Improve your recovery, remove the lactic acid, get back to training faster. Ease those aches so you don't walk like a duck.

ADD MUSCLE MEND

This 100% natural oil improves recovery and sport-related aches and pains.

ASK THE PHYSIO & COACH

Do you have any niggling injuries or training issues which may be slowing you down. Book in and our triathlon expert will give you some professional advice.

IMPROVE YOUR RACE WITH US!

www.cravencomplete.co.uk





PROUD SPONSORS OF UK TRIATHLON

MIGHTY

OATS

MORNFLAKE



mightyoats.com 子 🔟 🕅

*Oat beta glucans have been shown to help lower blood cholesterol. Blood cholesterol lowering may reduce the risk of coronary heart disease. One 40g portion of Mornflake Superfast Oats provides 1.8g of beta glucans from oats, which is 60% of 3g the suggested daily amount. ^Protein contributes to a growth in muscle mass and the maintenance of normal bones.





Thank you

You're amazing!

Progress is only made possible by the extraordinary efforts of people like you.

Thank you to all our supporters you're powering research! It's not too late to join our team and help beat cancer.

Sign up today at cruk.org/team





Cancer Research UK is a registered charity in England and Wales (1089464), Scotland (SC041666), the Isle of Man (1103) and Jersey (247) © Cancer Research UK 2024

BIQ WES

Together we are beating cancer





Search MY SPORT PHOTOS





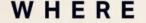


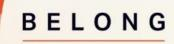
Professional SPORTS PHOTOS













www.ZONE3.com

20% OFF USE CODE: UKTRIATHLON